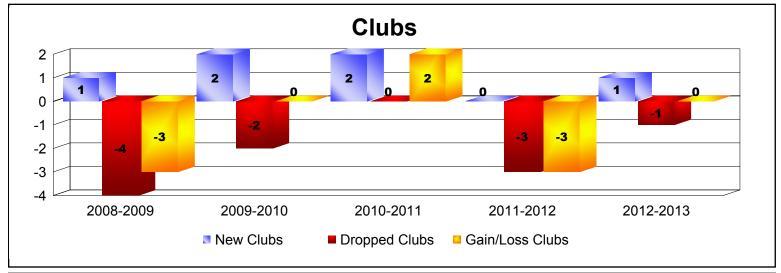
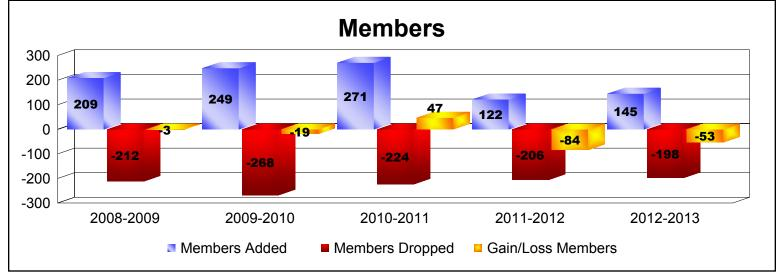
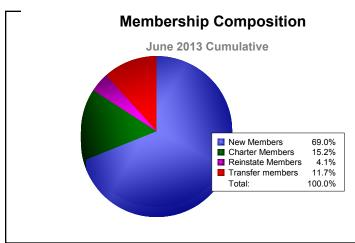
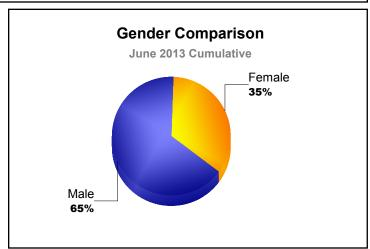
District 4 C6 As of June 2013 Cumulative

Year	New Clubs	Dropped Clubs	Gain/ Loss Clubs	New Members	Charter Members	Reinstate Members	Transfer Members	Total Member Added	Total Members Dropped	Gain/ Loss Members
2008-2009	1	-4	-3	165	26	13	5	209	-212	-3
2009-2010	2	-2	0	162	67	10	10	249	-268	-19
2010-2011	2	0	2	169	71	26	5	271	-224	47
2011-2012	0	-3	-3	110	0	5	7	122	-206	-84
2012-2013	1	-1	0	100	22	6	17	145	-198	-53
Average	1	-2	-1	141	37	12	9	199	-222	-22









MBR0065 Page 1 of 1 9/12/2013 11:20:42AM